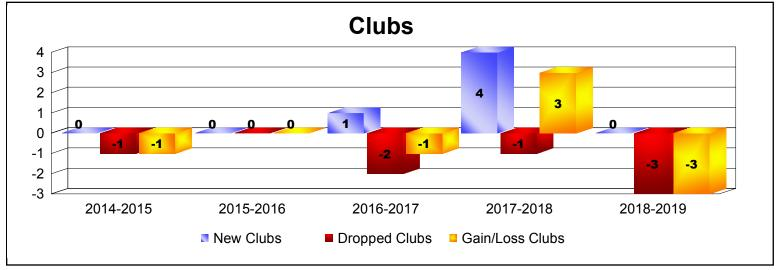
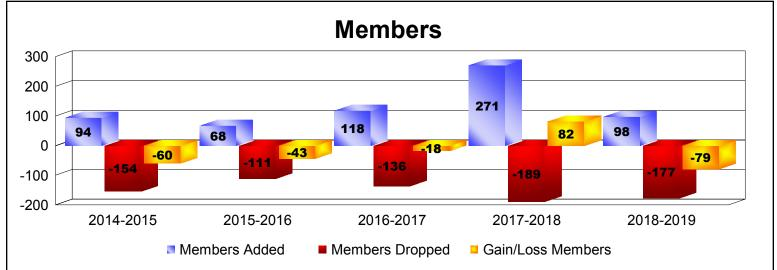
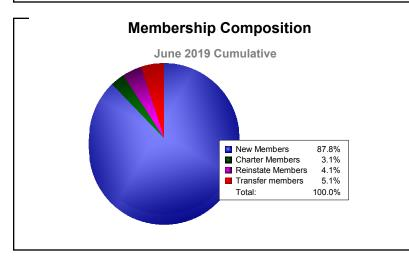
District 14 M

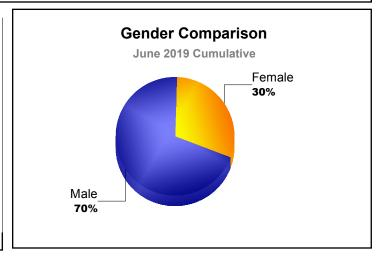
As of June 2019 Cumulative

Year	New Clubs	Dropped Clubs	Gain/ Loss Clubs	New Members	Charter Members	Reinstate Members	Transfer Members	Total Member Added	Total Members Dropped	Gain/ Loss Members
2014-2015	0	-1	-1	89	1	3	1	94	-154	-60
2015-2016	0	0	0	59	1	7	1	68	-111	-43
2016-2017	1	-2	-1	88	20	10	0	118	-136	-18
2017-2018	4	-1	3	143	116	6	6	271	-189	82
2018-2019	0	-3	-3	86	3	4	5	98	-177	-79
Average	1	-1	0	93	28	6	3	130	-153	-24









MBR0065 Page 1 of 1 10/3/2019 3:06:55PM